

A Leading Owner-Operator of Senior Living Communities and Services

Investor Presentation - March 30, 2023

1913.60

Find your joy here.

Forward-Looking Statements



This presentation contains forward-looking statements which are subject to certain risks and uncertainties that could cause our actual results and financial condition of Sonida Senior Living, Inc. (the "Company," "we," "our" or "us") to differ materially from those indicated in the forward-looking statements, including, among others, the risks, uncertainties and factors set forth under "Item. 1A. Risk Factors" in our Annual Report on Form 10-K for the fiscal year ended December 31, 2022, filed with the Securities and Exchange Commission (the "SEC") on March 30, 2023, and also include the following: contains forward-looking statements which are subject to certain risks and uncertainties that could cause the actual results and financial condition of Sonida Senior Living, Inc. (the "Company," "we," "our" or "us") to differ materially from those indicated in the forward-looking statements, including, among others, the risks, uncertainties of Sonida Senior Living, Inc. (the "Company," "we," "our" or "us") to differ materially from those indicated in the forward-looking statements, including, among others, the risks, uncertainties and factors set forth under "Item. 1A. Risk Factors" in our Annual Report on Form 10-K for the fiscal year ended becember 31, 2022, filed with the Securities and Exchange Commission (the "SEC") on March 30, 2023, and also include the following: "our" or "us") to differ materially from those indicated in the forward-looking statements, including, among others, the risks, uncertainties and factors set forth under "Item. 1A. Risk Factors" in our Annual Report on Form 10-K for the fiscal year ended December 31, 2022, filed with the Securities and Exchange Commission (the "SEC") on March 30, 2023, and also include the following:

The impact of COVID-19, including the actions taken to prevent or contain the spread of COVID-19, the transmission of its highly contagious variants and sub-lineages and the development and availability of vaccinations and other related treatments, or another epidemic, pandemic or other health crisis; the Company's ability to generate sufficient cash flows from operations, additional proceeds from debt financings or refinancings, and proceeds from the sale of assets to satisfy its short and long-term debt obligations and to fund the Company's capital improvement projects to expand, redevelop, and/or reposition its senior living communities; increases in market interest rates that increase the cost of certain of our debt obligations; increased competition for, or a shortage of, skilled workers, including due to the COVID-19 pandemic or general labor market conditions, along with wage pressures resulting from such increased competition, low unemployment levels, use of contract labor, minimum wage increases and/or changes in overtime laws; the Company's ability to obtain additional capital on terms acceptable to it; the Company's ability to extend or refinance its existing debt as such debt matures; the Company's compliance with its debt agreements, including certain financial covenants, and the risk of cross-default in the event such non-compliance occurs; the Company's ability to improve and maintain controls over financial reporting and remediate the identified material weakness discussed in Item 9 of the Annual Report on Form 10-K; the departure of certain of the Company's key officers and personnel; the cost and difficulty of complying with applicable licensure, legislative oversight, or regulatory changes; risks associated with current global economic conditions and general economic factors such as inflation, the consumer price index, commodity costs, fuel and other energy costs, competition in the labor market, costs of salaries, wages, benefits, and insurance, interest rates, and tax rates; and changes in

We caution you that the risks, uncertainties and other factors referenced above may not contain all of the risks, uncertainties and other factors that are important to you. In addition, we cannot assure you that we will realize the results, benefits or outcomes that we expect or anticipate or, even if substantially realized, that they will result in the consequences or affect us or our business in the way expected.

For information about the Company, visit <u>www.sonidaseniorliving.com</u>.



Non-GAAP Financial Measures



This presentation contains financial measures (1) same-store Resident Revenue, (2) same-store Adjusted Operating Expenses, (3) same-store Community Net Operating Income, (4) same-store Community Net Operating Income Margin, (5) Revenue per Occupied Unit (RevPOR) and (6) Revenue per Available Unit (RevPAR) which are not calculated in accordance with U.S. Generally Accepted Accounting Principles ("GAAP"). Presentations of these non-GAAP financial measures are intended to aid investors in better understanding the factors and trends affecting the Company's performance and liquidity. However, investors should not consider these non-GAAP financial measures as a substitute for financial measures determined in accordance with GAAP, including net income (loss), income (loss) from operations, or net cash provided by (used in) operating activities. Investors are cautioned that amounts presented in accordance with the Company's definitions of these non-GAAP financial measures may not be comparable to similar measures disclosed by other companies because not all companies calculate non-GAAP measures in the same manner. Investors are urged to review the reconciliations of these non-GAAP financial measures determined in accordance with GAAP contained in the Company's most recent earnings release issued on March 30, 2023.

Same-store Resident Revenue is a non-GAAP performance measure for the Company's portfolio of 60 continuing communities that excludes revenue from non-same-store communities acquired or divested in the presented periods. Same-store Adjusted Operating Expenses, Net Operating Income and Same-store Community Net Operating Income Margin are non-GAAP performance measures for the Company's portfolio of 60 continuing communities that the Company defines as net income (loss) excluding: general and administrative expenses, interest income, interest expense, other income/expense, provision for income taxes, settlement fees and expenses, revenue and operating expenses from the Company's disposed properties; and further adjusted to exclude income/expense associated with non-cash, non-operational, transactional, or organizational restructuring items that management does not consider as part of the Company's underlying core operating performance and that management believes impact the comparability of performance between periods. For the periods presented herein, such other items include depreciation and amortization expense, gain(loss) on extinguishment of debt, gain(loss) on disposition of assets, long-lived asset impairment, and loss on non-recurring settlements with third parties. RevPAR, or average monthly revenue per available unit, is defined by the Company as resident revenue for the period, divided by the number of months in the period. RevPOR, or average monthly revenue per occupied units in the corresponding portfolio for the period, divided by the company as resident revenue for the period, divided by the Company as resident revenue for the period, divided by the weighted average number of available units in the corresponding portfolio for the period, divided by the number of months in the corresponding portfolio for the period, divided by the number of months in the corresponding portfolio for the period, divided by the number of months in the period, divided by the number of months in the period.

The Company believes that presentation of same-store Resident Revenue, Adjusted Operating Expenses, Community Net Operating Income and Community Net Operating Income Margin as performance measures are useful to investors because (i) they are some of the metrics used by the Company's management to evaluate the performance of our core portfolio of 60 continuing communities, to review the Company's comparable historic and prospective core operating performance of the 60 continuing communities, and to make day-to-day operating decisions; (ii) they provide an assessment of operational factors that management can impact in the short-term, namely revenues and the controllable cost structure of the organization, by eliminating items related to the Company's financing and capital structure and other items that management does not consider as part of the Company's underlying core operating performance and that management believes impact the comparability of performance between periods.

Same-store Adjusted Operating Expenses, Net Operating Income and Same-store Community Net Operating Income Margin have material limitations as a performance measure, including: (i) excluded interest is necessary to operate the Company's business under its current financing and capital structure; (ii) excluded depreciation, amortization and impairment charges may represent the wear and tear and/or reduction in value of the Company's communities, and other assets and may be indicative of future needs for capital expenditures; and (iii) the Company may incur income/expense similar to those for which adjustments are made, such as gain/loss on sale of assets, facility lease termination, or debt extinguishment, non-cash stock-based compensation expense, and transaction and other costs, and such income/expense may significantly affect the Company's operating results.

Find your joy here.

Significant 2022 Accomplishments



Team Development and Stability	Capital Reinvestment	Magnolia Trails Expansion	Operational Efficiencies	Rightsized Balance Sheet
 Leadership retention at the community and regional level of 94% at 12/31/2022 Chief Revenue Officer shifted focus to acceleration of rate growth supported by programming and capital investment Top-graded finance and accounting function to improve processes and systems 	 \$10M has been reinvested into the portfolio at 18 communities for market defensive and revenue- generating projects (beyond \$16M of recurring capital) Approximately \$4.7M in additional funds utilized in room upgrades 	 Implemented proprietary Magnolia Trails Memory Care program in 31 communities Memory Care revenue growth of \$4.0M or 12.5% vs. 2021 Rate increase of 5.2% YoY (pre portfolio rate increase initiative) YoY occupancy increase of 6.3% 	 Project Shift introduced to provide additional, real-time shift opportunities for Sonida staff in critical markets Partnered with new GPO ensuring high-quality food and supplies at a reduced overall cost 	 Addressed all near-term debt maturities (2024+) and reduced overall leverage and cost of debt Refinanced \$80M with favorable rate debt on a pool of 10 communities

Q4 2022 Same-Store Highlights – 60 Communities



Seven consecutive quarters of occupancy and revenue growth

Occupancy up 280 bps YoY to 84.2% YTD Resident Revenue and RevPAR increased 8.9% and 9.2%, respectively

RevPAR up 7.2% YoY and 1.7% from Q3 '22 RevPOR up 3.6% YoY and 1.1% from Q3 '22

Community Net Operating Income (NOI) up 5.5% from Q3 '22

2022 Financial Comparisons – 62 Owned Communities



	2022	2021	Y-O-Y Change (%)	Q4 2022
Weighted Average Occupancy	82.9%	79.0%	3.9%	83.9%
RevPAR ⁽¹⁾	\$3,019	\$2,810	7.4%	\$3,081
RevPOR ⁽¹⁾	\$3,640	\$3,557	2.3%	\$3,674
Resident Revenue ⁽¹⁾	\$208.7	\$189.8	9.9%	\$53.4
Adjusted Operating Expenses ^(1,2)	\$167.1	\$151.5	10.2%	\$42.8
NOI (62 Properties) ⁽¹⁾	\$41.6	\$38.3	8.7%	\$10.6
NOI Margin ⁽¹⁾	19.9%	20.2%	(0.3%)	19.9%

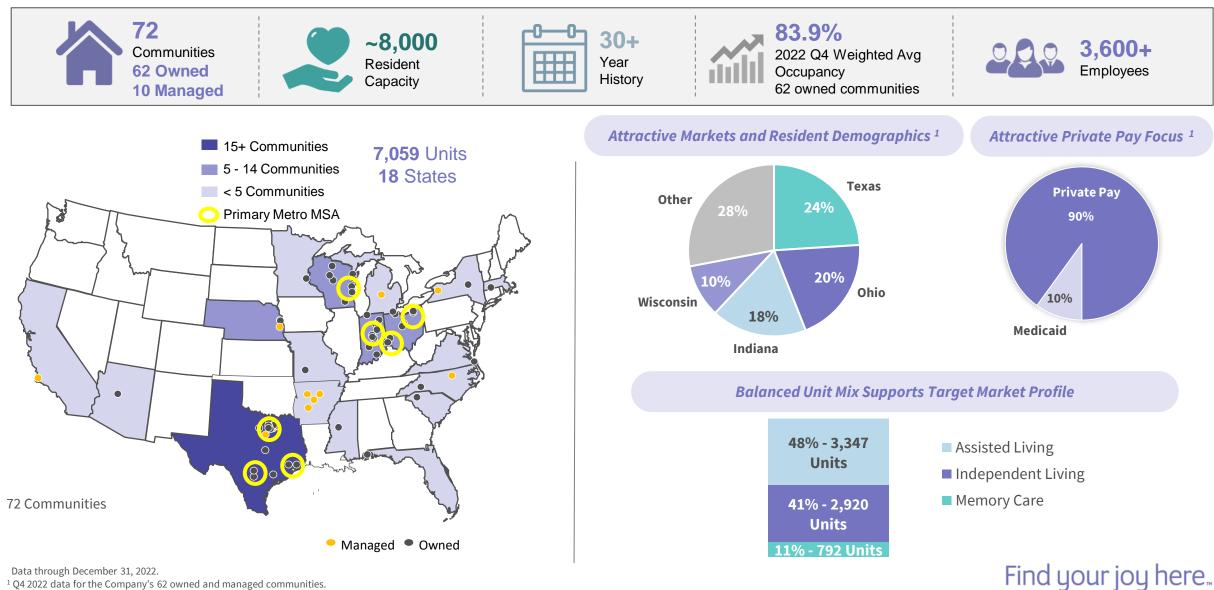
\$ in Millions except RevPAR and RevPOR

(1) Amounts are not calculated in accordance with GAAP. See page 3 for the Company's disclosure regarding non-GAAP financial measures.

(2) Adjusted operating expense is calculated as operating expense excluding professional fees, settlement expense, non-income tax, non-property tax, casualty gains and losses, operating expense for non-continuing communities and other expenses. Other expenses include corporate operating expenses not allocated to the 62 continuing communities.

Leading Operator of Senior Housing and Services

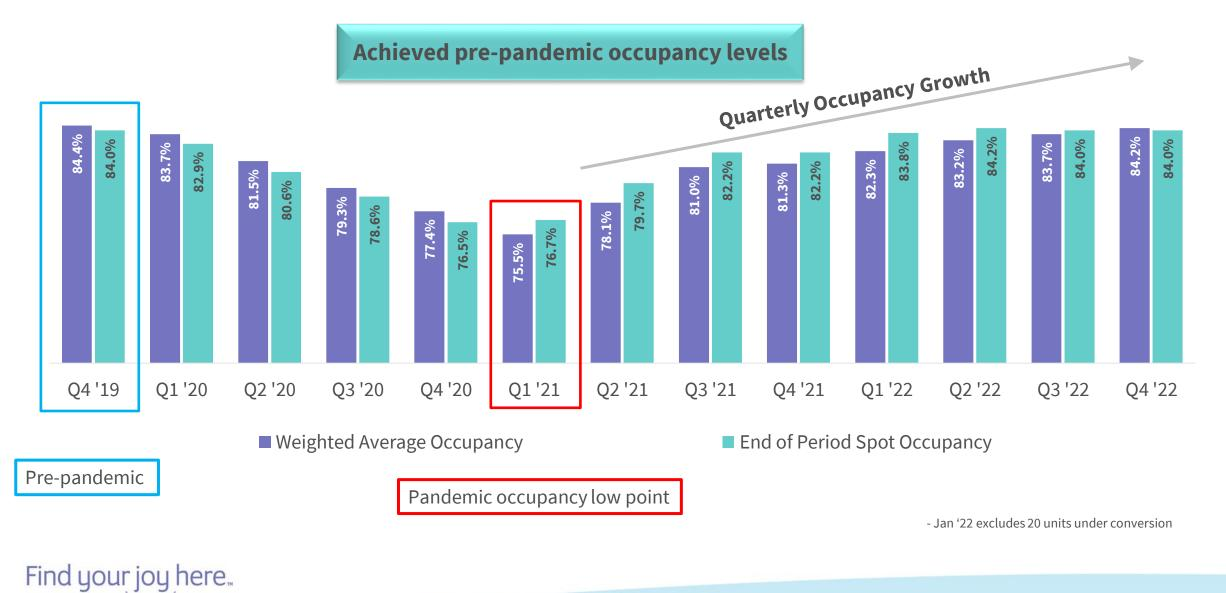




¹ Q4 2022 data for the Company's 62 owned and managed communities.

Seven Consecutive Quarters of Occupancy Growth (Same-Store)





Revenue and Rate Initiatives



Unit market rate reviews are underway

- Leverage industry data by key Designated Market Areas (DMA)
- Utilize localized, competitive data collection for comparable analysis
- Consideration of apartment and hospitality specific characteristics including exterior views and proximity to high-value communal spaces
- Ongoing local competitive rate checks along with quarterly leadership reviews to ensure market rate maximization

Single lease renewal date initiative has begun

- Shift all residents to a single lease renewal date of March each year
- Target 1,500 leases updated March 1, 2023
- Remaining resident lease renewal dates will continue to move to March following year at their anniversary or lease renewal date

New level of care ("LoC") program implementation is in progress

- Simplified to 4 levels of care with clear requirements; Implementation complete by Q2 2023
- New monitoring tools reinforce timely LoC reviews based on company and state-specific requirements
- Leveraging new monitoring technology to aid in more accurate resident assessments

Select Operating Expenses



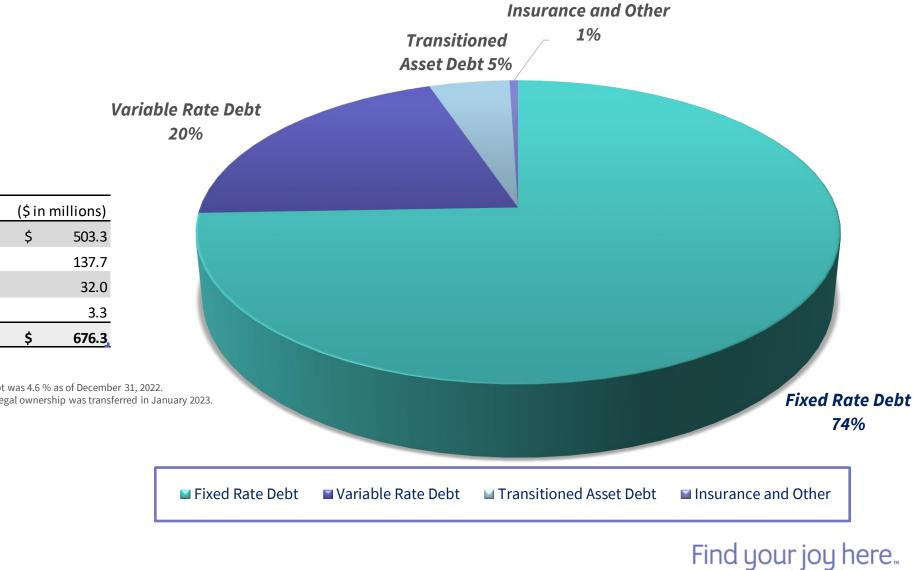
Total Labor Breakdown \$10,000,000 \$9,129,417 \$8,953,269 \$300 \$8,790,989 \$8,918,232 \$8,783,442 \$9,000,000 \$8,568,772 \$8,000,000 \$250 \$7,000,000 \$200 \$6,000,000 \$5,000,000 \$150 \$4,000,000 **\$100** \$3,000,000 \$2,000,000 \$50 \$1,000,000 **\$0** \$**0** July September October November December August October July September November December August Contract Labor Direct Labor Other Labor Costs

Food Costs per Occupied Unit

Find your joy here.

Debt Structure as of December 31, 2022





As of December 31, 2022

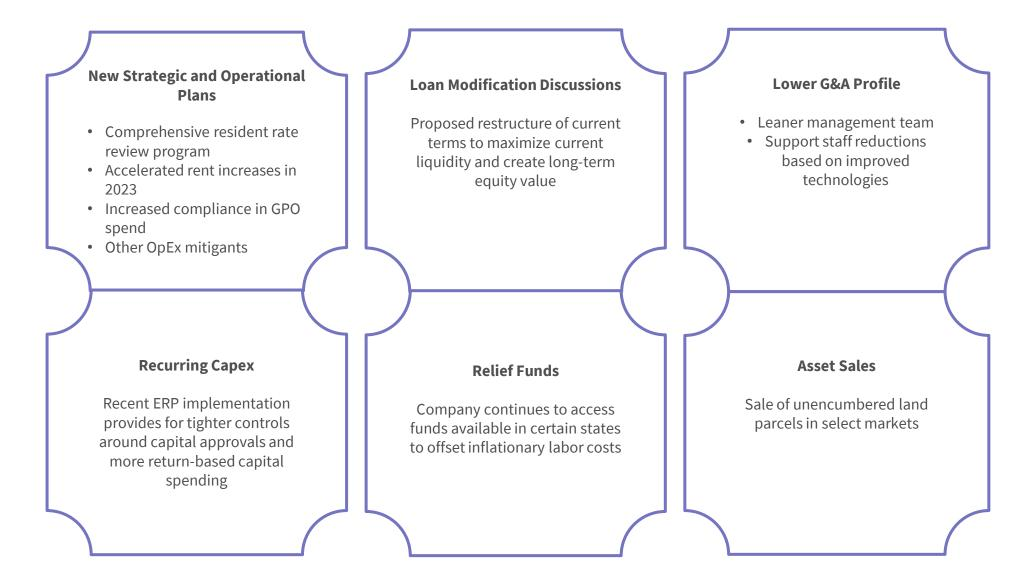
		(\$ in millions)	
Fixed Rate Debt ⁽¹⁾	\$	503.3	
Variable Rate Debt - fully hedged		137.7	
Transitioned Asset Debt ⁽²⁾		32.0	
Insurance and Other		3.3	
Total notes payable	\$	676.3	

(1) Weighted average interest rate on the Company's fixed rate debt was 4.6 % as of December 31, 2022.

(2) \$32.0 million of debt associated with 2 communities for which legal ownership was transferred in January 2023.

Liquidity and Capital Resources: Cash Preservation Initiatives







At Sonida Senior Living, we bring quality senior living to life by focusing on what matters most. We provide comfortable, safe, affordable communities where residents can form friendships, enjoy new experiences and receive personalized care from dedicated team members who treat them like family.

Find your joy here.